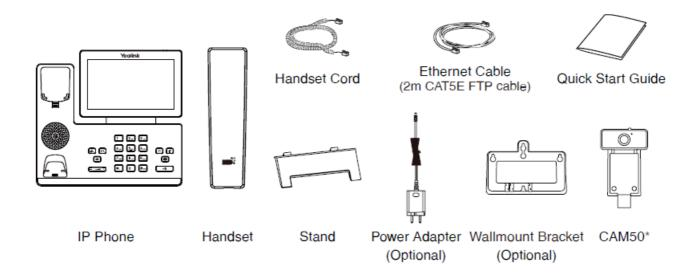


SIP-T58W/T58W Pro/T58W Pro with camera

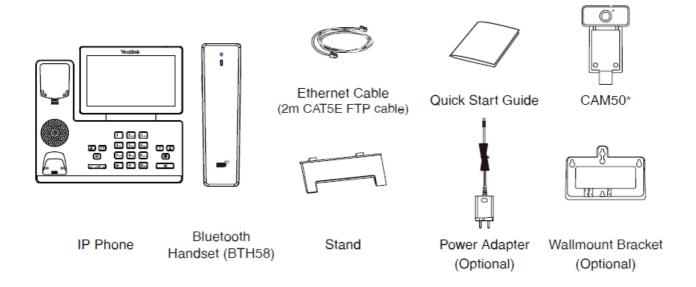
Package Contents

The following items are included in your package. If you find anything missing, contact your system administrator.

• SIP-T58W/SIP-T58W with camera



• SIP-T58W Pro/SIP-T58W Pro with camera



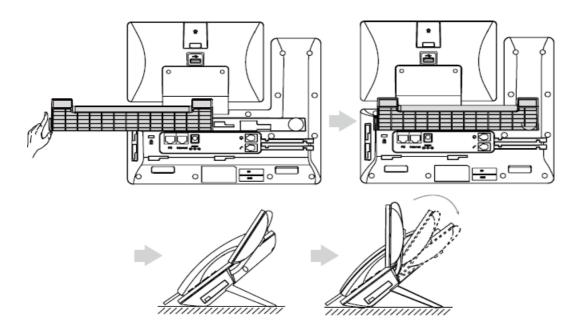


☆ TIP

- The Yealink USB camera CAM50 is a standard accessory for the SIP-T58W with camera/SIP-T58W Pro with camera IP phone.
- We recommend using the accessories provided or approved by Yealink. The use of unapproved third-party accessories may result in reduced performance.

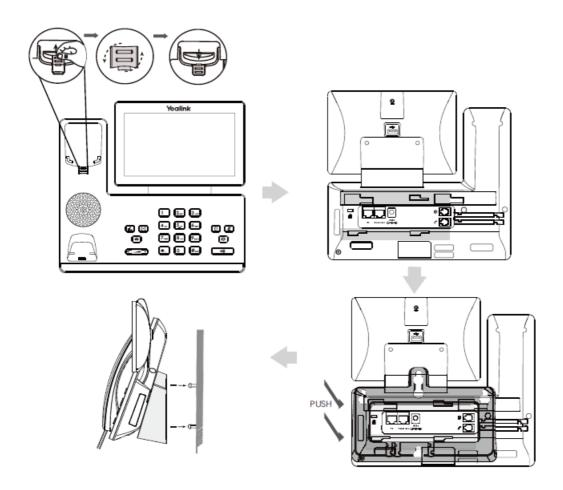
Attach Stand

• Desk Mount Method

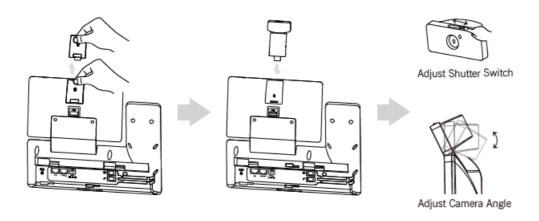




• Wall Mount Method

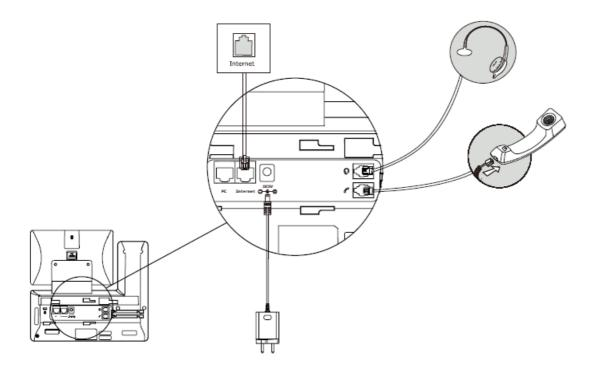


Insert the Camera



Connect Cables





(i) NOTE

The IP phone should be used with Yealink's original power adapter (5V/2A) only. The use of the third-party power adapter may cause damage to the phone.